



2

# PROJECT GOALS AND OBJECTIVES

Improve the review process of unstructured listening session data by leveraging Artificial Intelligence and Human-Centered Design.

### **Goals:**

Use HCD, Machine Learning (ML) and Natural Language Processing (NLP) to:

- Achieve high reliability (>80%) accuracy for review of listening session data
- Minimize/manage opportunities for human bias

## **Objectives:**

- Derive Themes
- Determine Sentiment

Listening Session Topic	Data Set			
Prior Authorization	Data from several transcribed, national listening sessions summarized into one data set			
Human-Centered Design Center of Excellence	CCSQ WORLD USABILITY DAY 3			

3

# LISTENING SESSION PROCESS

# With Al Conduct listening sessions with stakeholders Transcribe recorded audio into text Transcribe recorded audio into text Manually sort text snippets into thematic groups Manually identify the sentiment of themes Retype findings into a management summary With Al Conduct listening sessions with stakeholders Transcribe recorded audio into text Use NLP to categorize data into thematic groups Use ML to assign sentiment to themes Visualize themes/sentiment; automate reporting

4

# USE HCD AND NLP TO Find Gold In Unstructured Data



CCSQ WORLD USABILITY DAY

5

# FIND GOLD IN UNSTRUCTURED DATA THEMES

### **Themes**

- Derive themes within unstructured data using Natural Language Processing
- Themes are scored and ranked by Tf-Idf\* within the unstructured data

### **Sub-themes**

- Derive sub-themes within themes through verb/adverb/adjective proximity and word frequency
- Sub-themes are scored and ranked by frequency
- **Tf-Idf = Term frequency. Inverse document frequency** an algorithm used to evaluate how relevant or important a term is within a data set. The importance of a word increases proportionally to the number of times that word appears in the data set, but is offset by the frequency of the words in the data set.



CCSQ WORLD USABILITY DAY

6

# FIND GOLD IN UNSTRUCTURED DATA HCD FOR THEMES

- Replace manual derivation of themes, which is highly prone to bias, with NLP-driven, numerically-based derivation of themes
  - ➤ Automates/accelerates the speed of extracting themes
  - > Reduces bias



CCSQ WORLD USABILITY DAY

7

# FIND GOLD IN UNSTRUCTURED DATA **SENTIMENT**

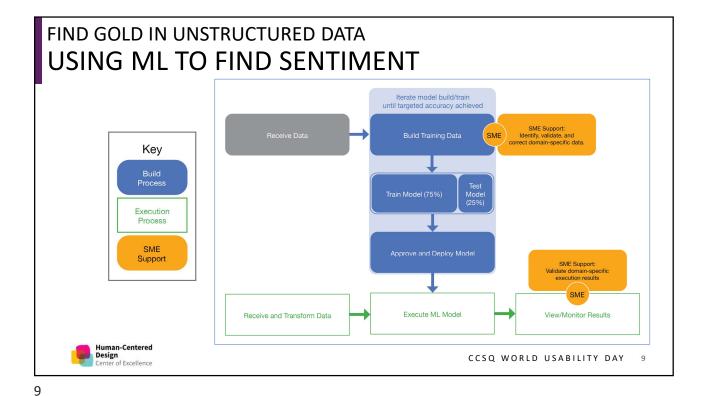
Derive the Sentiment of unstructured data using machine learning instead of manual sentiment assignment, thereby reducing bias.





CCSQ WORLD USABILITY DAY

8



# FIND GOLD IN UNSTRUCTURED DATA AI MODEL ACCURACY

- Trained and executed the following models to compare results
  - BERT (Google)
  - RoBERTa (Facebook)
  - DistilBERT (A smaller and lighter version of the BERT model)
- A pre-trained model with 150 Gb of data
- Results RoBERTa produced superior results

Model	Creator	Accuracy	F1 Score	мсс	Eval_Loss
RoBERTa	Facebook	0.8210	0.8210	0.6746	0.5046
DistilBERT	Cornell University	0.7354	0.7354	0.4932	0.7595
BERT	Google	0.7310	0.7310	0.6282	0.5615



CCSQ WORLD USABILITY DAY

10

# FIND GOLD IN UNSTRUCTURED DATA LISTENING SESSION THEMES WITH SENTIMENT Total Comments = 2,241 | Themes / Sub Themes | Su

Human-Centered Design Center of Excellence

CCSQ WORLD USABILITY DAY

11

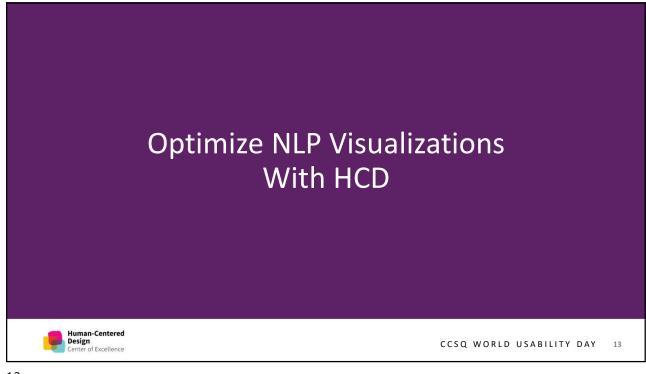
# PROJECT GOALS AND OBJECTIVES ATTAINED

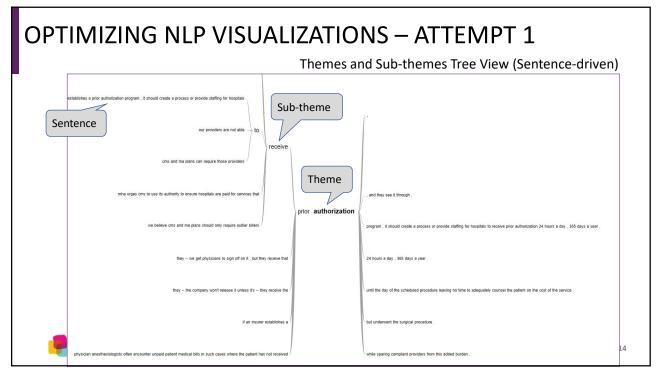
### **Goals achieved:**

- Achieved high reliability (>80%) accuracy for sentiment assignment of listening session data
- · Minimized human bias by utilizing ML and NLP modeling

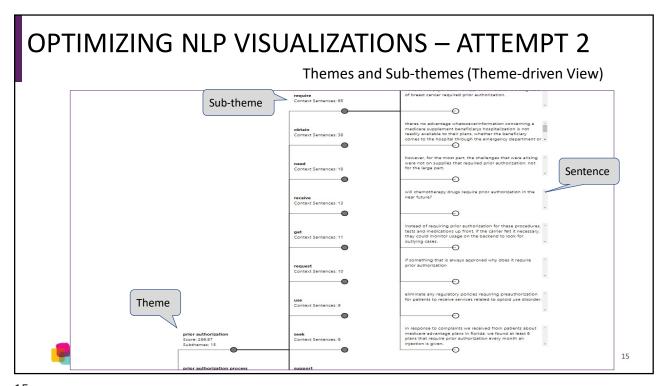
Objectives	Results		
Derive Themes/sub-themes	Deep learning algorithms determine the themes based on prevalence of text content and determine sub-themes based on theme proximity and frequency		
Determine Sentiment	<ul> <li>Achieved &gt;80% accuracy</li> <li>Machine learning algorithms determine sentiment at multiple levels:         <ul> <li>Overall sentiment</li> <li>Sentiment by themes</li> <li>Sentiment by stakeholders</li> </ul> </li> </ul>		
Human-Centered Design Center of Excellence	CCSQ WORLD USABILITY DAY		

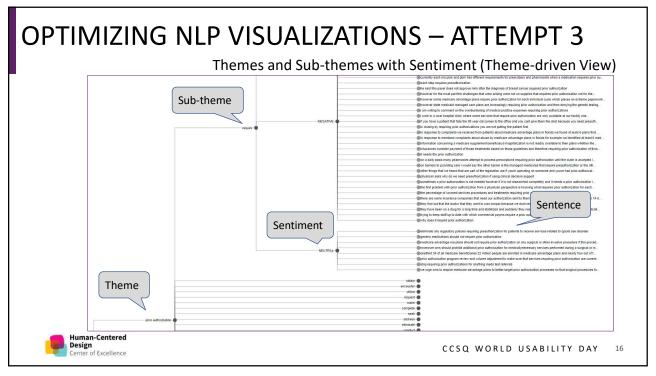
12






14





16



# ATTAINED PROJECT GOALS AND OBJECTIVES

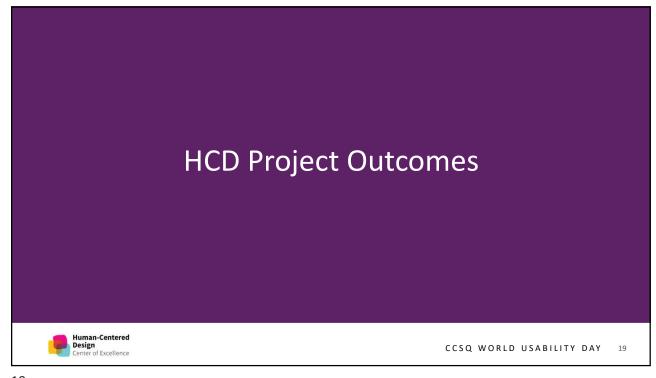
### Goals achieved:

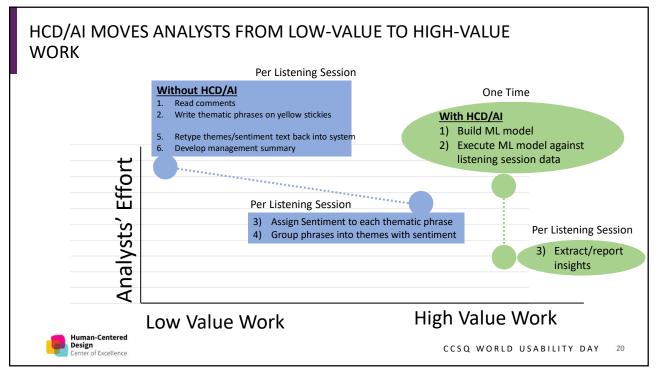
 Identified a visualization technique that made it possible to interpret listening session data with a large number of themes/sub-themes and their associated sentiment by using an interactive dashboard.



CCSQ WORLD USABILITY DAY

18





20

# HCD HELPS TO FIND GOLD IN UNSTRUCTURED DATA

- Artificial Intelligence automates previously manual tasks which:
  - Achieve high reliability (>80%) accuracy
  - Minimize human bias
  - Accelerate the speed of review for each listening session
  - Move analysts from low-value to high-value work
- Interactive visualizations are far superior to static visualizations by maximizing human-centered design to target insights, including:
  - Numerous filters
  - Drill-down capability (theme->sub-theme->sentiment)
- Accurate, SME-driven labelling of machine learning training data is crucial to modeling success



CCSQ WORLD USABILITY DAY

21

# ADDITIONAL HCD CONSIDERATIONS/PUZZLES

# **Themes/Sentiment**

- Static Data Set vs Changing Data Set
  - Changing data sets increase complexity and tracking overhead
- Subject Matter Expert Data Labelling

# **Visualizations**

- Multiple Months of Listening Session Data
  - Increases visualization complexity
  - How to track the review process as data changes over months



CCSQ WORLD USABILITY DAY

22



